



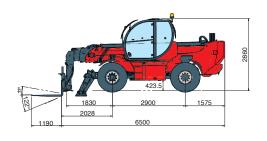
Maximum lifting height: 19,20 m Maximum reach: 14,60 m Electronically controlled hydrostatic transmission Automatic levelling device Pivoting stabilizers

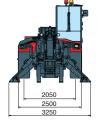
		TH 6.20		
	Telescopic handler	TH 6.20		
MACHINE MODEL	Maximum lifting capacity	6,000 kg (center of gravity 600 mm)		
	Maximum lifting height	19.20 m		
ENGINE	Туре	Deutz TCD 3.6 L4 - stage IV	Deutz TCD 3.6 L4 EDG - stage IIIA compliant	
	Rated power	100 kW - 134 HP at 2,200 rpm	100 kW - 134 HP at 2,200 rpm	
	Maximum torque	500 Nm at 1,600 rpm	500 Nm at 1,600 rpm	
	Displacement	3.6	3.61	
	Cylinders	4 in line	4 in line	
	Fuel	Diesel direct injection turbocharged	Diesel direct injection turbocharged	
	Cooling system	Water – intercooler	Water – intercooler	
TRANSMISSION	Туре	Hydrostatic		
	Model	Bosch – Rexroth		
	Maximum pressure	500 bar		
	Displacements	Variable displacement pump electronically controlled. Variable displacement motor		
	Gear box	2 speeds forward-reverse		
AXLES AND BRAKES	Туре	Axles with epicyclic reduction gear		
	Rear axle	Oscillating and steering with hydraulic locking		
	Front axle	Steering - tilting - shifting		
	Service brake	Hydraulically activated, oil-immersed multi-disc type on each axle		
	Parking brake	Hydraulic with negative action		
	Tyres dimensions	445/65 R22,5		
PERFORMANCE	Max. travel speed	40 km/h		
	Drawbar pull	66 kN		
	Gradeability	44%		
	Turning radius (end of forks)	5,300 mm		
WEIGHTS	Total unladen	14,500 kg		
	Front axle unladen (boom retracted and lowered)	6,000 kg		
	Rear axle unladen (boom retracted and lowered)	8,500 kg		
TANK AND SYSTEM CAPACITIES	Fuel tank	150 l	150 l	
	AdBlue	10 I	N/A	
	Hydraulic oil tank	170 l	170 l	
	Engine oil tank	91	91	
	Cooling liquid	23	23	
HYDRAULIC CIRCUIT FOR MOVEMENTS	Max. operating system pressure	350 bar		
	Circuit type	Load sensing		
	Service pump	Bosch Rexroth – Variable displacement		
	Controls for boom and turret movements	Danfoss – Electroproportional valve SIL 2		
	Controls for stabilizers	Bosch Rexroth – Electro-hydraulics controls		
	Movements control	1 joystick Danfoss with FNR switch and dead man safety device - Management with CAN bus technology		
STANDARDS MET	EN 13849: concerning the safety of all mach EN 13000: concerning standards for hydrau EN 280: concerning standards for mobile el FOPS/ROPS EU 2016/1628: concerning engine emission: EN 1459-1: concerning standards for variab	he safety of all machine controls tandards for hydraulic cranes ndards for mobile elevating work platforms ing engine emissions standards		

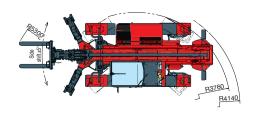
#### **MAIN SECTORS**









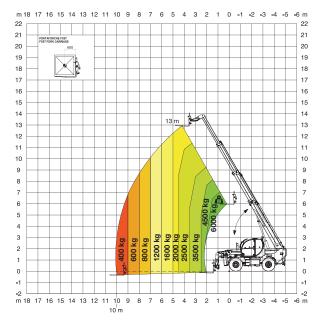


OAD CHART ON FULLY **EXTENDED STABILISERS** 

18 

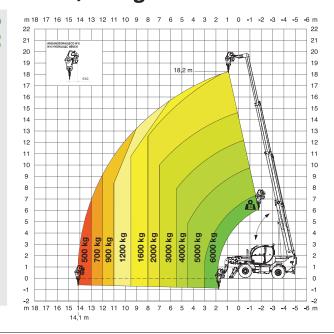
2 m 18 17 16 15 14 13 12 11 10 9 8 7 6 5 4 3 2 1 0 -1 -2 -3 -4 -5 -6 m

#### FRONT LOAD CHART ON TYRES

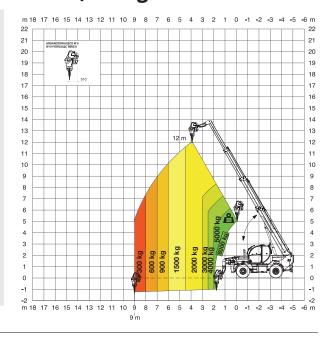


# WINCH 6,000 kg on STABILISERS

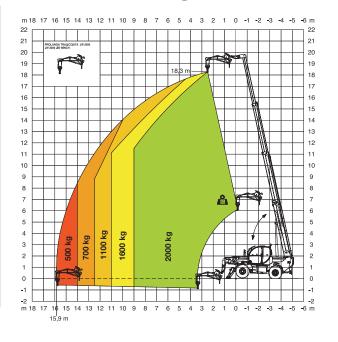
**ON STABILISERS** 



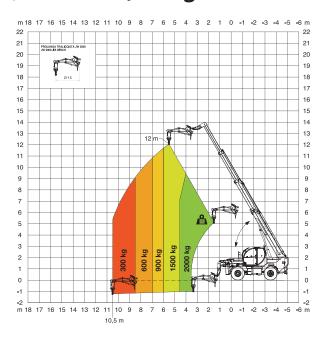
# WINCH 6,000 kg on TYRES



## JIB WITH WINCH 2,000 kg ON STABILISERS

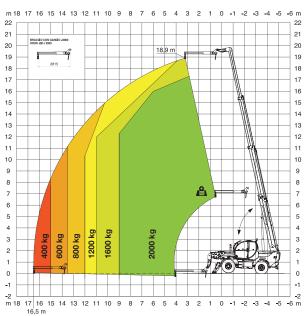


## JIB WITH WINCH 2,000 kg ON TYRES

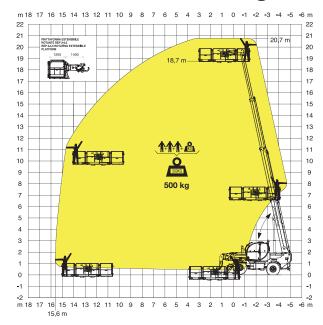


JIB **2,000 kg** 

m18 17 16 15 14 13



## ROTATING EXTENDABLE BASKET 500 kg






#### LATERAL SHIFTING SYSTEM

**REP 2-4**,

This telehandler is equipped with a lateral shifting system that permits to move sideways the rear part of the chassis and, with it, the telescopic boom relative to the longitudinal axis of the machine to correct the load position without the need to move the machine.

This system, in fact, allow a shifting of +/- 5° that corresponds to a shift of +/- 1,5 m with the boom completely extended, independently from which attachment is equipped.



Leveling works both on wheels and on stabilizers as the front axle is coupled with the stabilizers